Creating a More Inclusive Economy

Igniting Systems that Produce Results for Youth Employment

March 2018



Kisha Bird Director, Youth Policy

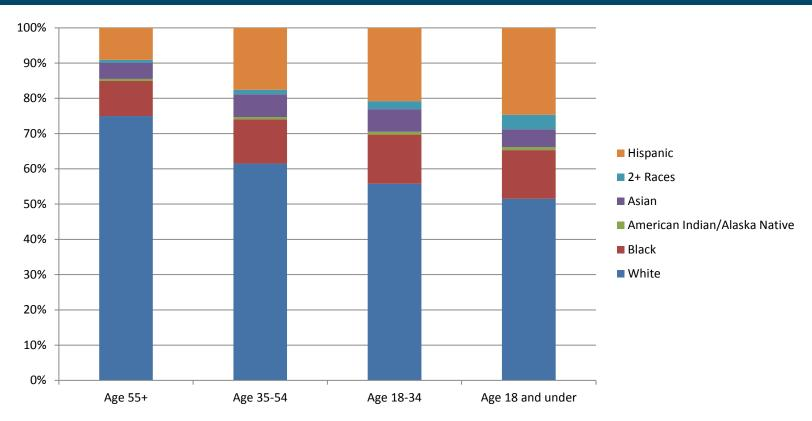
Creating a More Inclusive Economy

Igniting Systems that Produce Results for Youth Employment

March 2018

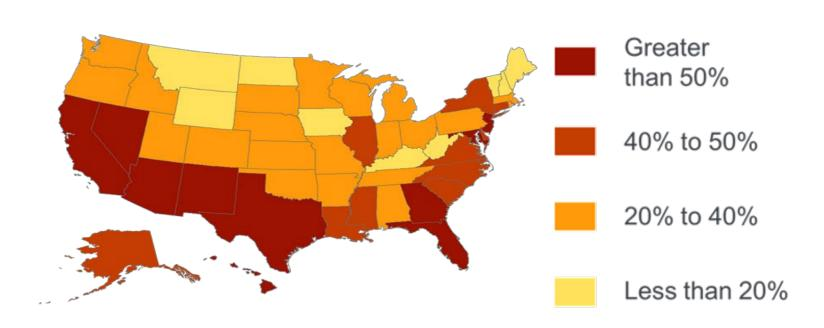
- Who are youth/young adults?
- Where do they live?
- Youth/young adults and poverty
- Opportunity Youth
- Attributes and assets

US race/ethnic profiles by age group



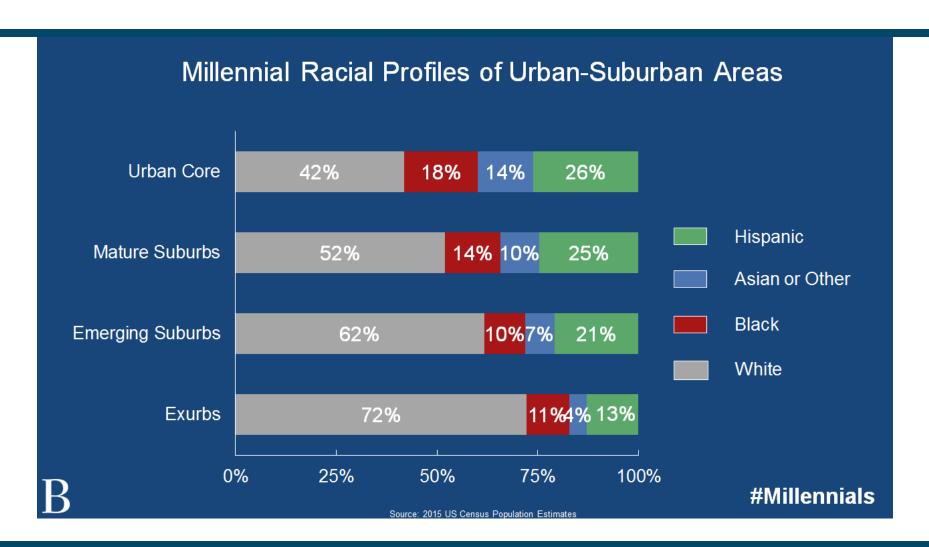
Source: 2015 US Census Population Estimates, analysis by William H. Frey," The Millennial Generation: A Demographic Bridge to America's Diverse Future", Brookings Institution

Millennials: People of color Shares of state populations



Source: 2015 US Census Population Estimates, analysis by William H. Frey," The Millennial Generation: A Demographic Bridge to America's Diverse Future", Brookings Institution

Millennials: Where They Live

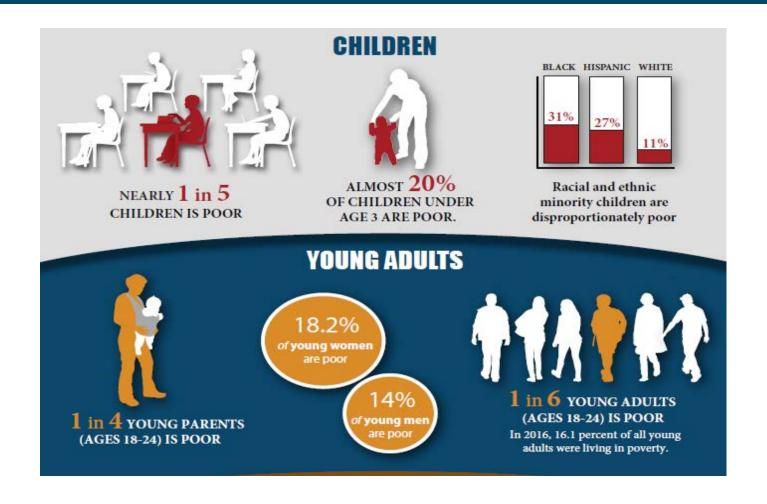


Who are youth/young adults (millennials)?

Born between 1980-2000:

- > 23 percent of the total population
- > 30 percent of the voting age population
- > 38 percent of the primary working age population
- > By 2025, it is estimated that they will make up 75 percent of the American workforce.

2016 Census Data: Child/Youth Poverty



2016 Census Data: Child/Youth Poverty

- 27.8% of young adults who are in school and working also live in poverty
- 37.9% of involuntary part-time young adult workers ages 18 to 24 are low-income
 - Struggle to balance low-wage jobs; difficult working conditions, and inadequate child care
- Persistent child poverty is clustered in Appalachian counties in West Virginia and Kentucky, the Mississippi Delta, across much of the Southeast, and in parts of the Southwest
 - Largely concentrated in rural counties
 - In the Southeast this is largely Black children and Multi-ethnic children

Opportunity Youth

 Those of us who have spent time out-of-school and outof-work, formerly called "at-risk" or "disconnected" youth, appreciate the new language that names us "opportunity youth." It accurately reflects the twin facts that we are seeking opportunity and we offer a major opportunity to our nation if it will invest in us and our peers. - National **Council of Young Leaders**



Opportunity Youth

- 4.9 million youth ages of 16 and 24
- 12.3 percent of American youth, about one in eight
- 20.3 percent in rural counties, much higher than the rate for counties in urban centers 14.2 percent
- The Asian American youth disconnection rate is 7.2 percent; the white rate is 10.1 percent; the Latino rate is 14.3 percent; the black rate is 18.9 percent; and the Native American rate is 25.4 percent



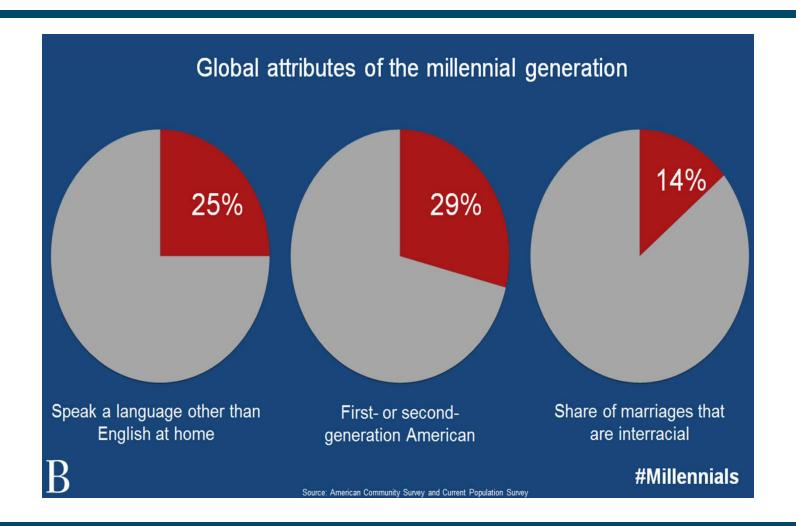
Opportunity Youth

Some of highest rates of disconnection are in congressional districts in the south: Snap Shot

State	Congressional District	Disconnection Rate	Number of Youth Ages 16 to 24
Louisiana	5	23	22357
Florida	11	22	13420
Georgia	2	21.2	19398
Georgia	8	20.7	19391
Alabama	2	20.3	16693
Mississipp	2	19.7	18574
Arkansas	4	19.5	16207

Measure of America, 2015 Census

Attributes and Assets



Attributes and Assets

- Activist
- Optimistic
- Tech-Savvy
- Confident
- **❖** Value Diversity
- ***** Extreme fun
- Family-Centric
- Team-Oriented
- Competitive
- Members of global community
- Most educated generation

