

Invesco Fixed Income: Bond market liquidity – do low watermarks signal drought?

November 2015



Tony Wong, Head of Global Research



Mark Gilley, Head of Investment Grade Municipal Research



Justo Gonzalez, Head of Global Liquidity Credit Research

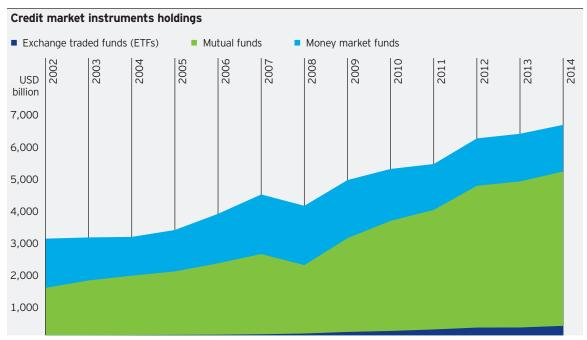
Liquidity in fixed income markets has become a major focus of concern inside and outside of the investing community. Investors, asset managers, bank regulators and policymakers are worried that changes in the bond markets, post-financial crisis, have led to greatly reduced levels of bond market liquidity – meaning it may now be more difficult to transact smoothly in bond markets without price disruptions. Concerns are growing that, as the Federal Reserve (Fed) prepares to raise interest rates, we may be entering a "perfect storm" where fears of rising interest rates cause bond investors to simultaneously rush for the exits just when US brokerage firms, constrained by new regulations, are less able to act as potential buyers. The consensus view suggests that because US bond markets have grown dramatically and no longer enjoy the support of broker/dealers, they are much more susceptible to shocks. Herd behavior, it is feared, could lead to bond market turmoil with negative repercussions beyond financial markets to the real economy.

Gauging the problem

Gauging bond market liquidity and its implications is a complex topic without easy answers. The regulatory and central bank policies undertaken following the financial crisis have contributed to the current paradigm in market liquidity. Like "pushing on a balloon," financial regulators have made the core of the financial system safer (i.e. banks) but pushed out the potential vulnerabilities to other market participants, such as asset owners, asset managers and debt issuers. Aggressive monetary easing has fueled the enormous growth in demand for risk assets – especially among retail investors – as investors have sought yield. On the supply side, companies have issued record amounts of debt to take advantage of attractive financing. The US credit market is now multiple times larger than it was in 2005.¹ At the same time, US financial regulation aimed at improving the safety of US banks has significantly reduced US broker/dealers' involvement in proprietary trading and curtailed their ability to hold securities in inventory. Today, the combined size of US primary dealer balance sheets is 80% below pre-crisis levels.²

The document is intended only for Professional Clients and Financial Advisers in Continental Europe; for Qualified Investors in Switzerland; for Professional Clients in Dubai, Ireland, the Isle of Man, Jersey and Guernsey, and the UK; for Institutional Investors in Australia; for Professional Investors only in Hong Kong; for Qualified Institutional Investors in Japan; for Institutional/Accredited Investors in Singapore; for certain specific Qualified Institutions/ Sophisticated Investors only in Taiwan and for Institutional Investors in the USA. The document is intended only for accredited investors as defined under National Instrument 45-106 in Canada. The document is for one to-one institutional investors only in Chile, Panama or Peru. It is not intended for and should not be distributed to, or relied upon, by the public or retail investors.

Rapid growth of US bond holdings



Source: US Federal Reserve, ICI, as of Mar. 31, 2015. Market Axess, as of June 2015. All data refer to strategies domiciled in the US.

US dealer inventory has shrunk, leaving USD6.5 trillion "liquidity gap"



Source: US Federal Reserve, ICI, as of Mar. 31, 2015. MarketAxess, as of June 2015. All data refer to strategies domiciled in the US.

The growth in the sheer volume of US holdings of fixed income assets and the decline in bond market intermediation may indeed lead to conditions where investment losses are exacerbated in a bond market sell-off. However, we believe it is important to distinguish between the potential for investment losses due to shifts in supply and demand and a systemic breakdown. While volatility may rise as markets anticipate a tighter Fed (or other global developments), we believe several mitigating factors suggest that a systemic crisis caused by a lack of bond market liquidity is not in the making.

The principle of liquidity

The term "liquidity" can be used in various ways. Liquidity can refer to how easily an asset can be bought or sold in the marketplace without materially affecting the asset's price. It can also refer to a mutual fund's liquidity – the level of cash on hand to handle redemptions. The two are related: Mutual fund managers must sometimes sell securities when the redemptions they face exceed the cash they keep on hand. If several mutual fund managers find themselves selling in an already illiquid market, bond prices could suffer sharp declines. Policy makers worry that if this happens on a large scale, a resulting sharp drop in bond prices and rise in bond yields (bond yields move in the opposite direction of prices) could choke off access to financing for firms and individuals and/or cause a drop in investor confidence that could create damaging ripple effects through the real economy.

Measuring liquidity is difficult, however. There is no best metric for gauging the level of market liquidity. The volume of trading activity, the average size of transactions and the cost of transactions (bid-ask spreads) are all common measures of liquidity. While measuring liquidity is not an exact science, there is broad acceptance that these underpinnings of market liquidity have weakened. In recent years, this weakness has been masked by an environment of zero interest rates and massive Fed asset purchases that fueled private sector demand for risk assets and corporate bond issuance on a grand scale. As monetary policy reverses, longstanding market conditions may be tested, leading to fears of sudden outflows.

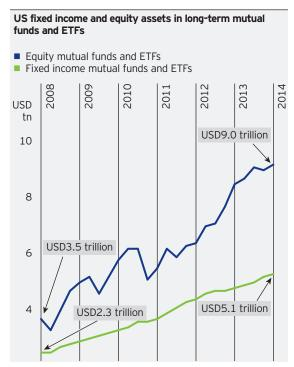
Regardless of how it is defined, market liquidity is transient. It can depend on such factors as market sentiment or the size of a particular transaction – it can be just as hard to buy a security one day as it can be to sell the same security another day. A confluence of buying or selling at once can be particularly pronounced during times of market stress – a source of concern to regulators from a systemic risk perspective.

Our view: Dire predictions appear unwarranted

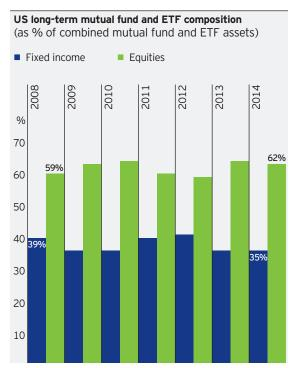
Reduced bond market liquidity means that sudden outflows from bond mutual funds are a growing source of risk. However, we believe four factors challenge the more dire predictions of a systemic crisis:

1. **Fixed income growth in line with equities:** Both US fixed income and equity mutual fund holdings have grown, leaving their relative composition largely unchanged. Bond exchange traded funds (ETFs), which can be traded more frequently and are therefore viewed as potentially more destabilizing, have also grown, but remain a small fraction of total US bond fund holdings.

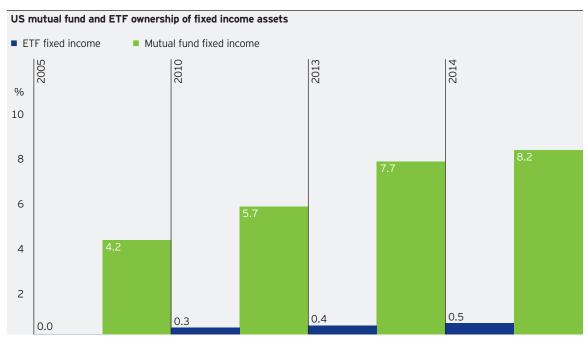
Equity and bond holdings higher, but market composition remains stable



Source: US Federal Reserve, as of Dec. 31, 2014. All data refer to strategies domiciled in the US.

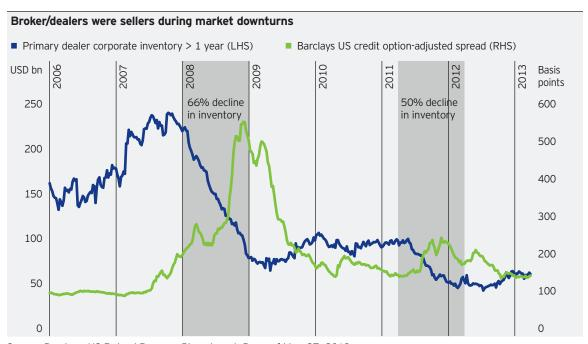


Source: US Federal Reserve, as of Dec. 31, 2014. All data refer to strategies domiciled in the US.



Source: US Federal Reserve, as of Dec. 31, 2014. All data refer to strategies domiciled in the US.

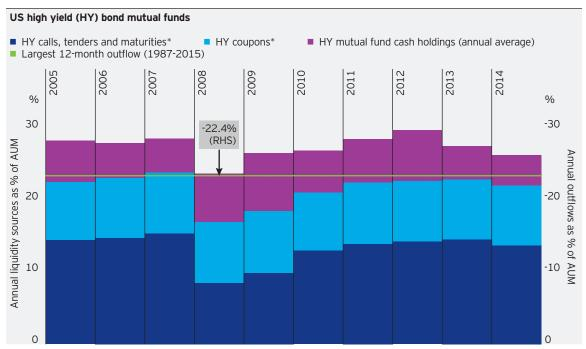
2. Broker/dealer support overestimated: It is a misconception that US broker/dealers have been a source of support in times of market stress. Rather, broker/dealers have often themselves been sellers. History shows that, even when broker/dealers' capacity to take on risk was elevated, they were heavy sellers of inventory during market downturns, as shown in the graph below. That said, because leverage among key US financial players, such as broker/dealers and hedge funds, is widely acknowledged to be sharply lower, post-financial crisis, we believe there is less risk of "forced" selling today, which bodes well for improved bond market functioning in times of stress.



Source: Barclays, US Federal Reserve, Bloomberg L.P., as of Mar. 27, 2013.

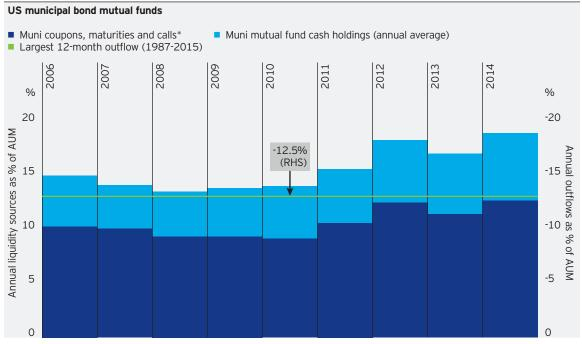
3. **Fixed income generates cash flows:** Bond mutual funds generate liquidity naturally from maturities, coupons, calls and tenders – without trading. Combined with portfolio cash holdings, this level of "intrinsic liquidity" in US mutual funds has historically been sufficient to cover the worst redemptions, as seen in the charts below.

Annual sources of cash exceed record outflow events



Source: ICI, J.P. Morgan, as of Mar. 31, 2015. All data refer to strategies domiciled in the US. Green line represents the largest 12-month high yield mutual fund outflow as a percent of high yield mutual fund assets under management (AUM), (1987-2015). 12-month period shown is Jan. 1990 to Dec. 1990.

*As percent of HY bonds outstanding

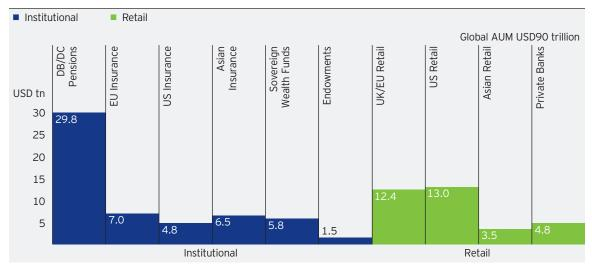


Source: ICI, Siebert Brandford Shank & Co., LLC, as of Apr. 30, 2015. All data refer to strategies domiciled in the US. Green line represents the largest 12-month municipal mutual fund outflow as a percent of municipal mutual fund assets under management (AUM), (1987-2015). 12-month period shown is Mar. 2013 to Feb. 2014.

*As percent of municipal bonds outstanding

4. Structural support: The global fixed income asset class benefits from the structural support of long-term investors. Institutional holders dominate the fixed income investor base, led by pension funds which tend to favor longer duration assets. On the retail side, investors are likely to continue to seek income, capital preservation and lower volatility, which points to continued demand for fixed income products. For these reasons, we believe the global bond investor base tends to have strong hands, which would likely be further strengthened in a higher yield environment. In any case, a sell-off in bonds would drive yields higher, likely attracting additional buyers seeking yield.

Global fixed income dominated by institutional holders



Source: Morgan Stanley, as of June 30, 2015. AUM is assets under management.

Implications for bond investors

As the Fed transitions toward "normal" monetary policy and interest rates return to levels above zero, we certainly do expect to see greater bond market volatility. We believe such volatility argues for active management and presents opportunities for prepared asset managers with careful processes in place to manage portfolio liquidity and take advantage of market fluctuations. Below, we answer frequently asked questions about the steps Invesco Fixed Income (IFI) is taking to address the challenges associated with reduced bond market liquidity.

FAQs

1. Q: How does IFI manage liquidity in its portfolios?

A: Liquidity management is and always has been an integral part of IFI's portfolio management function. We use portfolio management systems to monitor liquidity needs across our portfolios and collaborate with our specialized risk teams to help calibrate the liquidity profiles of the securities that we hold. As part of our routine portfolio oversight process, we constantly analyze market liquidity conditions based on a variety of indicators such as prevailing bid-ask spreads, volatility conditions and trading conditions.

2. Q: Is IFI taking steps to increase its liquidity levels?

A: We are not currently doing anything differently than we have always done to ensure appropriate levels of liquidity in portfolios. However, we are currently more sensitive to monitoring changes in the bond markets that could impact portfolios.

3. Q: Are different asset classes addressed differently?

A: We apply the same liquidity management process across asset classes, but we keep in mind that portfolio liquidity must be managed according to differences in market liquidity among various asset classes. For example, cash levels related to liquidity management may be higher within the high yield asset class compared to government bond portfolios.

4. Q: Can derivatives play a role in managing liquidity?

A: Yes, derivatives can be a helpful tool in liquidity management. Some derivative instruments may be more efficiently transacted than underlying cash securities and may allow portfolio managers to hold more cash for a given level of market exposure, providing portfolio managers flexibility to address investor cash flows.

5. Q: How are money market funds affected by liquidity concerns?

A: In the US, important money market reforms established in 2010 have strengthened liquidity requirements for US money market funds. According to these 2010 rules, 10% of US money market fund holdings must mature every day and 30% must mature every week.³ In Europe, currently, there are no specific liquidity requirements. However, in September 2013, the European Commission set out a framework for ensuring European money market funds would be more resilient to future financial crises and recommended minimum liquidity thresholds of 10% and 20% for daily and weekly maturing assets, respectively. IFI, like many investment managers, typically maintains a higher buffer than needed, and makes efforts to diversify counterparty relationships in order to facilitate trading.

The way forward: policy prescriptions

In general, there appears to be little consensus about how to resolve issues around liquidity at the market level. Regulators face a number of competing goals: limiting the interdependence of banks, ensuring adequate levels of liquidity among asset managers and preserving the flexibility of issuers to issue debt opportunistically. The current focus appears to be centered on asset managers—the US Securities and Exchange Commission is currently exploring several new liquidity risk management rules for some mutual funds and ETFs.

We believe additional solutions could be constructive:

- 1. Creation of electronic and open trading venues, allowing direct client-to-client transactions versus client-to-dealer only.
- 2. Standardization of bond issuance to reduce fragmentation in the bond market by creating fewer unique securities.

Such approaches would require significant changes in the way investors and issuers currently think about and operate in bond markets. Moreover, these changes would not necessarily resolve the fundamental issue of preventing market shocks. However, in our view, they could significantly improve prevailing liquidity conditions in stable markets.

² Source: MarketAxess, June 30, 2015.

³ Source: US Securities and Exchange Commission, Jan. 27, 2010.

Important information

The document is intended only for Professional Clients and Financial Advisers in Continental Europe; for Qualified Investors in Switzerland; for Professional Clients in Dubai, Ireland, the Isle of Man, Jersey and Guernsey, and the UK; for Institutional Investors in Australia; for Professional Investors only in Hong Kong; for Qualified Institutional Investors in Japan; for Institutional/Accredited Investors in Singapore; for certain specific Qualified Institutions/Sophisticated Investors only in Taiwan and for Institutional Investors in the USA. The document is intended only for accredited investors as defined under National Instrument 45-106 in Canada. The document is for one to-one institutional investors only in Chile, Panama or Peru. It is not intended for and should not be distributed to, or relied upon, by the public or retail investors.

This overview contains general information only and does not take into account individual objectives, taxation position or financial needs. Nor does this constitute a recommendation of the suitability of any investment strategy for a particular investor. It is not an offer to buy or sell or a solicitation of an offer to buy or sell any security or instrument or to participate in any trading strategy to any person in any jurisdiction in which such an offer or solicitation is not authorized or to any person to whom it would be unlawful to market such an offer or solicitation. It does not form part of any prospectus. While great care has been taken to ensure that the information contained herein is accurate, no responsibility can be accepted for any errors, mistakes or omissions or for any action taken in reliance thereon.

The opinions expressed are that of Invesco Fixed Income and may differ from the opinions of other Invesco investment professionals. Opinions are based upon current market conditions, and are subject to change with notice. Past performance is no guarantee of future results.

As with all investments, there are associated inherent risks. Please obtain and review all financial material carefully before investing. Asset management services are provided by Invesco in accordance with appropriate local legislation and regulations.

This material may contain statements that are not purely historical in nature but are "forward-looking statements." These include, among other things, projections, forecasts, estimates of income, yield or return or future performance targets. These forward-looking statements are based upon certain assumptions, some of which are described herein. Actual events are difficult to predict and may substantially differ from those assumed. All forward-looking statements included herein are based on information available on the date hereof and Invesco assumes no duty to update any forward-looking statement. Risk factors are described in the Offering Memorandum. Accordingly, there can be no assurance that estimated returns or projections can be realized, that forward-looking statements will materialize or that actual returns or results will not be materially lower than those presented.

All information is sourced from Invesco, unless otherwise stated. All data as of Sept. 30, 2015 unless otherwise stated. All data is USD, unless otherwise stated.

RESTRICTIONS ON DISTRIBUTION

Australia

This document has been prepared only for those persons to whom Invesco has provided it. It should not be relied upon by anyone else. Information contained in this document may not have been prepared or tailored for an Australian audience and does not constitute an offer of a financial product in Australia. You may only reproduce, circulate and use this document (or any part of it) with the consent of Invesco.

The information in this document has been prepared without taking into account any investor's investment objectives, financial situation or particular needs. Before acting on the information the investor should consider its appropriateness having regard to their investment objectives, financial situation and needs.

You should note that this information:

- may contain references to dollar amounts which are not Australian dollars;
- may contain financial information which is not prepared in accordance with Australian law or practices;
- may not address risks associated with investment in foreign currency denominated investments; and
- does not address Australian tax issues.

Issued in Australia by Invesco Australia Limited (ABN 48 001 693 232), Level 26, 333 Collins Street, Melbourne, Victoria, 3000, Australia which holds an Australian Financial Services License number 239916.

Canada

This document is restricted to accredited investors as defined under National Instrument 45-106.

All material presented is compiled from sources believed to be reliable and current, but accuracy cannot be guaranteed. This is not to be construed as an offer to buy or sell any financial instruments and should not be relied upon as the sole factor in an investment making decision. As with all investments there are associated inherent risks. Please obtain and review all financial material carefully before investing.

Issued in Canada by Invesco Canada Ltd., 5140 Yonge Street, Suite 800, Toronto, Ontario, M2N 6X7.

Continental Europe, Dubai and the UK

The document is intended only for Qualified Investors in Switzerland and Professional Clients in Continental Europe, Dubai and the UK and is not for consumer use. This document is not intended to provide specific investment advice including, without limitation, investment, financial, legal, accounting or tax advice, or to make any recommendations about the suitability of any product for the circumstances of any particular investor. You should take appropriate advice as to any securities, taxation or other legislation affecting you personally prior to investment. No part of this material may be copied, photocopied or duplicated in any form by any means or redistributed without Invesco's prior written consent.

Further information is available using the contact details shown:

- Issued In Austria by Invesco Asset Management Österreich GmbH, Rotenturmstrasse 16-18, A-1010 Wien.
- Issued in France by Invesco Asset Management S.A., 16-18, rue de Londres, F-75009 Paris, which is authorised and regulated by the Autorité des marches financiers in France.
- Issued in Germany by Invesco Asset Management Deutschland GmbH, An der Welle 5, D-60322 Frankfurt am Main, and regulated by the Bundesanstalt für Finanzdienstleistungsaufsicht in Germany.
- Issued in Switzerland by Invesco Asset Management (Schweiz) AG, Talacker 34, CH-8001 Zürich.
- Issued in Dubai by Invesco Asset Management Limited. PO Box 506599, DIFC Precinct Building
- No 4, Level 3, Office 305, Dubai, UAE. Regulated by the Dubai Financial Services Authority.
- Issued in the United Kingdom by Invesco Asset Management Limited which is authorised and regulated by the Financial Conduct Authority. Invesco Asset Management Ltd, Perpetual Park, Perpetual Park Drive, Henley-on-Thames, RG9 1HH, UK.
- Issued in Ireland by Invesco Global Asset Management Limited, George's Quay House, 43 Townsend Street, Dublin 2, Ireland, regulated by the Central Bank of Ireland.
- Issued in the Isle of Man by Invesco Global Asset Management Limited, George's Quay House, 43 Townsend Street, Dublin 2, Ireland. Regulated in Ireland by the Central Bank of Ireland.
- Issued in Jersey and Guernsey by Invesco International Limited, 2nd Floor, Orviss House, 17a Queen Street, St Helier, Jersey, JE2 4WD. Regulated by the Jersey Financial Services Commission.

Hong Kong

This document is provided to professional investors (as defined in the Securities and Futures Ordinance and the Securities and Futures (Professional Investor) Rules) only in Hong Kong. It is not intended for and should not be distributed to, or relied upon, by the members of public or the retail investors.

Íssued in Hong Kong by Invesco Hong Kong Limited 景順投資管理有限公司, 41/F, Citibank Tower, 3 Garden Road, Central, Hong Kong.

Japan

This document is only intended for use with Qualified Institutional Investors in Japan. It is not intended for and should not be distributed to, or relied upon, by members of the public or retail investors.

Issued in Japan by Invesco Asset Management (Japan) Limited, Roppongi Hills Mori Tower 14F, 6-10-1 Roppongi, Minato-ku, Tokyo 106-6114, Japan, which holds a Japan Kanto Local Finance Bureau Investment advisers licence number 306.

Singapore

This document may not be circulated or distributed, whether directly or indirectly, to persons in Singapore other than (i) to an institutional investor under Section 304 of the Securities and Futures Act (the "SFA"), (ii) to a relevant person pursuant to Section 305(1), or any person pursuant to Section 305(2), and in accordance with the conditions specified in Section 305 of the SFA, or (iii) otherwise pursuant to, and in accordance with the conditions of, any other applicable provision of the SFA. This document is for the sole use of the recipient on an institutional offer basis and/ or accredited investors and cannot be distributed within Singapore by way of a public offer, public advertisement or in any other means of public marketing.

Issued in Singapore by Invesco Asset Management Singapore Ltd, 9 Raffles Place, #18-01 Republic Plaza, Singapore 048619.

Taiwan

This material is distributed to you as a Qualified Institutions/Sophisticated Investors. It is not intended for and should not be distributed to, or relied upon, by the members of public or the retail investors.

Issued in Taiwan by Invesco Taiwan Limited, 22F, No.1, Songzhi Road, Taipei 11047, Taiwan.

United States

Issued by Invesco Advisers, Inc., Two Peachtree Pointe, 1555 Peachtree Street, N.E., Suite 1800, Atlanta, GA 30309 and by Invesco Private Capital, Inc., Invesco Senior Secured Management, Inc., and WL Ross & Co., 1166 Avenue of the Americas, New York, New York 10036.